

Wednesday, May 11, 2016

FX Themes/Strategy/Trading Ideas

- With little in the way of a unified fundamental driver, the dollar ended mixed against the majors with a slight bounce in risk appetite underpinning the AUD and the CAD. Late Tues/early Wed, the NZD-USD also bounced higher to the 0.6800 handle after the RBNZ failed to unveil further housing measures as some had earlier expected.
- Elsewhere, the USD-JPY surfaced above 109.00 on background jitters towards the MOF (latest jawboning from PM advisor Hamada) while slightly more positive risk appetite levels also pressured the JPY lower against the majors. On this front, positive global equities/commodities and tighter EM risk premiums saw the FXSI (FX Sentiment Index) soften within Risk-Neutral territory on Tuesday.
- Intra-day, markets may remain bereft of strong Fed cues, with Mester, Rosengren, and George scheduled to make appearances tomorrow. In the interim, the JPY may continue to hold the market's attention while reacting to risk appetite fluctuations.
- Our 04 May 16 idea to be tactically short **USD-JPY** (spot ref: 107.21) was stopped out on Tuesday at 109.00 for an implied -1.66% loss as the pair continued to climb in the wake of USD position adjustments and background caution towards the MOF/BOJ.
- With the USD still looking potentially to regain traction in the near term after firming since inception, we close out our 04 May 16 idea to be tactically long **EUR-USD** (spot ref: 1.1482) at 1.1372 for an implied -0.99% loss.

Asian FX

- The complexion for EM FX looked slightly rosier overnight and with Asian equities taking positive cues off Wall Street early on Wednesday, the Asian Currency Index (ACI) should seek lower ground intra-day. Ahead, the Bank of Thailand is expected by the markets to remain static at 1.50% although we note markets in general have overlaid a more dovish outlook for regional central banks in recent months. Look also to China's monetary aggregates in the latter half of this week to be a potential headline mover.
- With the risk appetite environment slightly less hostile and the broad dollar wavering, the SGD NEER is slightly firmer relative to its perceived mid-point (1.3631) at around -0.31% this morning. NEER-implied USD-SGD thresholds are also slightly easier on the day with +0.50% estimated at 1.3563 and -

Corporate FX & Structured Products Tel: 6349-1888 / 1881 Fixed Income & Structured Products Tel: 6349-1810

Investments & Structured Product Tel: 6349-1886

Interest Rate Derivatives Tel: 6349-1899

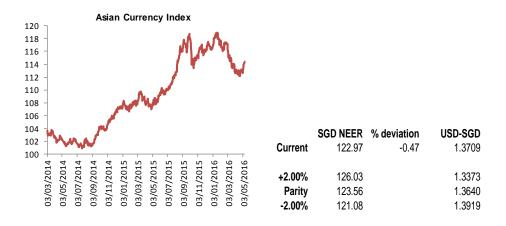
Treasury Research & Strategy Tel: 6530-4887

Emmanuel Ng

+65 6530 4073 ngcyemmanuel@ocbc.com

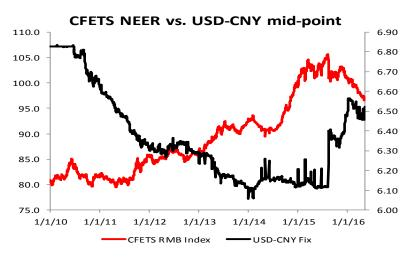


0.50% at 1.3700. In the near term, support is expected at parity and the 55-day MA (1.3634) with 1.3730 likely to cap pending further external cues.



Source: OCBC Bank

 This morning, the CFETS RMB Index ticked higher slightly (in line with movements in the basket constituents) to 97.08 from 97.02 on Tuesday. This saw the USD-CNY mid-point softening slightly to 6.5209 compared to Tuesday's fix of 6.5233. Official fixing behavior has been slightly mechanical in the past two sessions, perhaps indicating a slight pause in discretionary guidance.



Source: OCBC Bank, Bloomberg

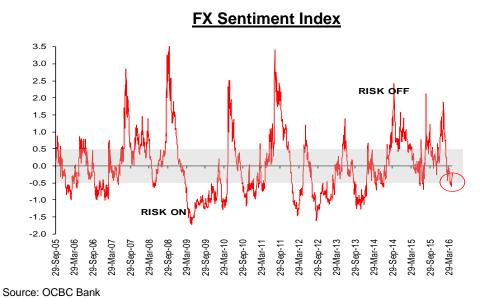
G7

- **EUR-USD** Slightly positive Greek-related news flow failed to boost the EUR-USD on Tuesday although we would point to weak German trade numbers for March. After failing to break new ground on the upside in the last few sessions, the pair may be content to revisit the 1.1300-1.1400 with the near term option surface also abandoning upside risks at this juncture.
- **USD-JPY** Although the bar for eventual intervention in the USD-JPY is perceived to be distance away (either in terms of valuation but more likely on volatility considerations), investors may attempt to map out the near term



topside towards 110.00 with the 55-day MA (110.90) a subsequent resistance.

- **AUD-USD** A more benign risk appetite backdrop, the 0.7300 floor may prevail in the near term with the pair potentially contemplating the next psychological ceiling at 0.7400. We would however continue to monitor China equity/commodity news flow for near term cues.
- GBP-USD GBP-USD chopped gently higher on Tuesday as broad dollar resilience took a hiatus. Expect markets to be reduced to headline watching in the near term with the two-day BOE MPC commencing today. For today, look towards March industrial production numbers but more importantly, comments from the Osborne with respect to Brexit. In the interim, the 100-day MA (1.4365) should cushion with 1.4540 book-ending the topside. Like the EUR-USD, the GBP-USD had also failed to achieve a range break on the upside in recent sessions, although outright USD strength may remain on hold pending further event risks.



				1N	I Cor	relati	on M	atrix				
	DXY	USGG10	CNY	SPX	MSELCA	CRY	JPY	CL1	VIX	ITRXEX	CNH	EUR
DXY	1.000	-0.374	-0.289	0.409	0.517	0.240	0.537	0.313	-0.458	-0.462	-0.279	-0.949
CHF	0.879	-0.330	-0.568	0.604	0.623	0.584	0.636	0.643	-0.522	-0.658	-0.565	-0.968
JPY	0.537	-0.135	-0.823	0.460	0.272	0.541	1.000	0.483	-0.279	-0.681	-0.802	-0.638
SGD	0.339	-0.346	0.480	-0.307	-0.237	-0.558	-0.195	-0.568	0.344	0.269	0.607	-0.190
AUD	0.054	0.298	-0.478	0.694	0.621	0.833	0.153	0.804	-0.582	-0.630	-0.532	-0.245
PHP	-0.042	-0.266	0.129	-0.635	-0.650	-0.587	0.083	-0.442	0.646	0.593	0.135	0.090
IDR	-0.155	-0.110	-0.188	-0.370	-0.710	-0.208	0.342	-0.313	0.724	0.199	-0.061	0.100
TWD	-0.263	0.063	0.703	-0.490	-0.106	-0.626	-0.676	-0.656	0.228	0.407	0.659	0.375
GBP	-0.264	-0.275	-0.684	-0.049	-0.334	0.450	0.454	0.293	0.435	-0.238	-0.598	0.067
CAD	-0.270	0.095	0.972	-0.574	-0.382	-0.910	-0.763	-0.837	0.290	0.813	0.936	0.490
CNH	-0.279	0.107	0.957	-0.496	-0.450	-0.842	-0.802	-0.763	0.345	0.808	1.000	0.478
CNY	-0.289	0.208	1.000	-0.467	-0.338	-0.857	-0.823	-0.745	0.233	0.806	0.957	0.483
CCN12M	-0.319	0.066	0.784	-0.395	-0.273	-0.582	-0.801	-0.567	0.258	0.566	0.858	0.488
INR	-0.319	-0.111	-0.460	-0.126	-0.558	0.185	0.330	0.083	0.547	0.004	-0.302	0.182
THB	-0.330	-0.068	0.850	-0.728	-0.499	-0.854	-0.727	-0.849	0.520	0.788	0.879	0.529
KRW	-0.339	-0.098	0.462	-0.761	-0.846	-0.736	-0.319	-0.786	0.792	0.679	0.565	0.460
USGG10	-0.374	1.000	0.208	0.249	0.076	-0.022	-0.135	0.072	-0.285	0.057	0.107	0.366
MYR	-0.377	0.101	0.882	-0.527	-0.571	-0.854	-0.725	-0.734	0.442	0.892	0.875	0.527
NZD	-0.465	0.486	0.793	-0.068	-0.118	-0.434	-0.851	-0.328	-0.069	0.573	0.711	0.544
EUR	-0.949	0.366	0.483	-0.523	-0.574	-0.446	-0.638	-0.498	0.466	0.606	0.478	1.000

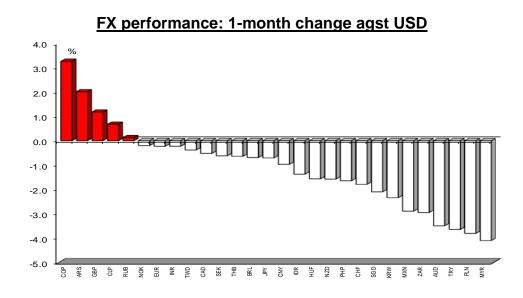
Source: Bloomberg



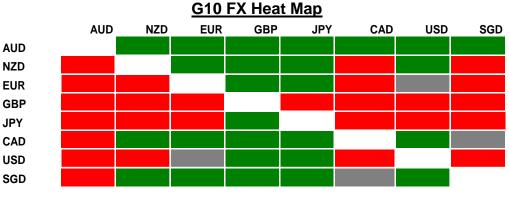
Immediate technical support and resistance levels

	S2	S1	Current	R1	R2
EUR-USD	1.1272	1.1300	1.1381	1.1400	1.1523
GBP-USD	1.4317	1.4400	1.4407	1.4500	1.4712
AUD-USD	0.7300	0.7304	0.7327	0.7400	0.7568
NZD-USD	0.6733	0.6742	0.6749	0.6800	0.6818
USD-CAD	1.2473	1.2900	1.2975	1.2986	1.3000
USD-JPY	105.55	108.00	108.72	109.00	110.72
USD-SGD	1.3700	1.3705	1.3710	1.3730	1.3800
EUR-SGD	1.5450	1.5470	1.5500	1.5629	1.5655
JPY-SGD	1.2282	1.2600	1.2678	1.2700	1.2788
GBP-SGD	1.9457	1.9700	1.9749	1.9796	1.9800
AUD-SGD	1.0100	1.0136	1.0168	1.0200	1.0286
Gold	1214.44	1249.08	1264.80	1300.00	1302.49
Silver	16.14	16.90	16.96	17.00	17.98
Crude	40.13	43.00	43.30	43.30	46.67

Source: OCBC Bank

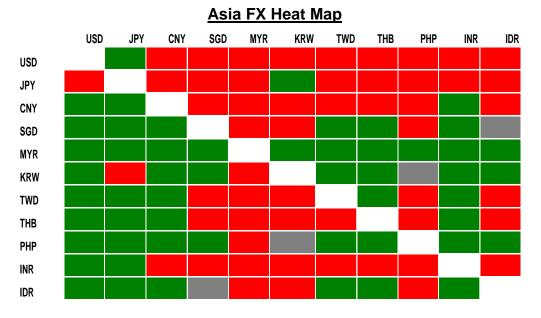


Source: Bloomberg



Source: OCBC Bank





Source: OCBC Bank



	FX Trade Ideas											
	Inception		B/S	Currency	Spot	Target S	Stop/Trailing stop	Rationale				
1	29-Apr-16		S	AUD-USD	0.7626	0.7095	0.7490	Negativity post 1Q CPI numbers				
2	09-May-16		в	USD-SGD	1.3623	1.3885	1.3490	Potential for USD strength ahead of Fed-speak				
3	09-May-16		В	USD-CAD	1.2929	1.3310	1.2735	Weak labor market numbers, detriorating gorwth outlook				
	STRUCTURA	L										
4	18-Feb-16		в	EUR-USD	1.1137	1.1825	1.0790	Growing suspicion that the Fed will hesitate				
5	01-Mar-16		s	USD-JPY	112.91	105.00	116.90	Inconsequential G20, dented FOMC prospects, risk aversion, global growth worries				
6	07-Mar-16		в	AUD-USD	0.7412	0.7955	0.7135	Potential risk appetite, abating global growth concerns, static Fed expectations				
7	12-Apr-16		S	USD-CAD	1.2895	1.2045	1.3325	Stabilizing crude, soft USD, sanguine BOC				
8	12-Apr-16		В	NZD-USD	0.6885	0.7450	0.6600	Recovery in cyclicals, search for yield				
9	19-Apr-16		S	USD-SGD	1.3439	1.2835	1.3740	Potential for further broad USD decay, positive risk appetite				
	RECENTLY C	LOSED										
	Inception	Close	B/S	Currency	Spot		Close	Rationale	P/L			
1	11-Apr-16	14-Apr-16	S	USD-JPY	107.72		109.50	JPY still not drastically overvalued, endemic USD weakness	-1.0			
2	04-Mar-16	14-Apr-16	S	USD-SGD	1.3881		1.3634	Brightening risk appetite, vulnerable broad dollar	+1.3			
3	30-Mar-16	18-Apr-16	в	EUR-USD	1.1297		1.1310	Dollar negativity post-Yellen	+0.			
4	19-Apr-16	22-Apr-16	s	USD-JPY	108.93		110.75	Potential for FOMC to disappoint	-1.			
5	03-Feb-16	03-May-16	S	GBP-USD	1.4401		1.4755	Policy dichotomy, Brexit concerns, and space for further NEER depreciation	-2.3			
6	14-Apr-16	05-May-16	S	USD-CAD	1.2832		1.3040	Bottoming crude prices	-0.2			
7	20-Apr-16	09-May-16	в	GBP-USD	1.4374		1.4165	Moderating Brexit concerns, weak dollar, positive risk	+0.			
8	04-May-16	10-May-16	s	USD-JPY	107.21		109.00	USD vulnerability pre-NFP, potential risk aversion	-1.			

FX Trade Ideas

Source: OCBC Bank



This publication is solely for information purposes only and may not be published, circulated, reproduced or distributed in whole or in part to any other person without our prior written consent. This publication should not be construed as an offer or solicitation for the subscription, purchase or sale of the securities/instruments mentioned herein. Any forecast on the economy, stock market, bond market and economic trends of the markets provided is not necessarily indicative of the future or likely performance of the securities/instruments. Whilst the information contained herein has been compiled from sources believed to be reliable and we have taken all reasonable care to ensure that the information contained in this publication is not untrue or misleading at the time of publication, we cannot guarantee and we make no representation as to its accuracy or completeness, and you should not act on it without first independently verifying its contents. The securities/instruments mentioned in this publication may not be suitable for investment by all investors. Any opinion or estimate contained in this report is subject to change without notice. We have not given any consideration to and we have not made any investigation of the investment objectives, financial situation or particular needs of the recipient or any class of persons, and accordingly, no warranty whatsoever is given and no liability whatsoever is accepted for any loss arising whether directly or indirectly as a result of the recipient or any class of persons acting on such information or opinion or estimate. This publication may cover a wide range of topics and is not intended to be a comprehensive study or to provide any recommendation or advice on personal investing or financial planning. Accordingly, they should not be relied on or treated as a substitute for specific advice concerning individual situations. Please seek advice from a financial adviser regarding the suitability of any investment product taking into account your specific investment objectives, financial situation or particular needs before you make a commitment to purchase the investment product. OCBC and/or its related and affiliated corporations may at any time make markets in the securities/instruments mentioned in this publication and together with their respective directors and officers, may have or take positions in the securities/instruments mentioned in this publication and may be engaged in purchasing or selling the same for themselves or their clients, and may also perform or seek to perform broking and other investment or securities-related services for the corporations whose securities are mentioned in this publication as well as other parties generally.

Co.Reg.no.:193200032W